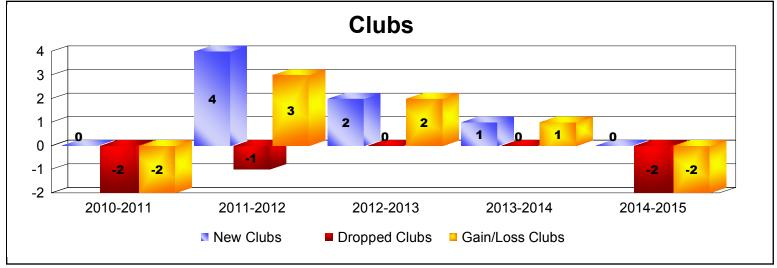
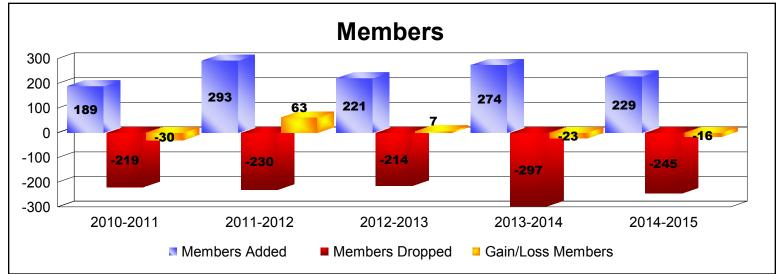
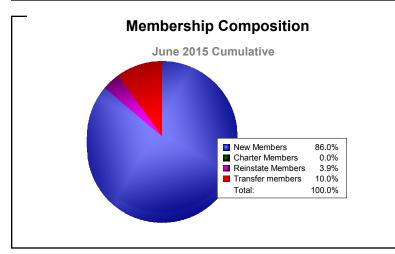
District 103 S

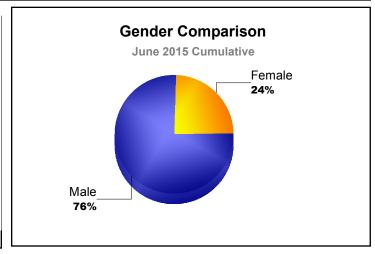
As of June 2015 Cumulative

Year	New Clubs	Dropped Clubs	Gain/ Loss Clubs	New Members	Charter Members	Reinstate Members	Transfer Members	Total Member Added	Total Members Dropped	Gain/ Loss Members
2010-2011	0	-2	-2	160	0	7	22	189	-219	-30
2011-2012	4	-1	3	175	96	7	15	293	-230	63
2012-2013	2	0	2	156	44	8	13	221	-214	7
2013-2014	1	0	1	201	30	12	31	274	-297	-23
2014-2015	0	-2	-2	197	0	9	23	229	-245	-16
Average	1	-1	0	178	34	9	21	241	-241	0









MBR0065 Page 1 of 1 7/23/2015 9:08:35AM